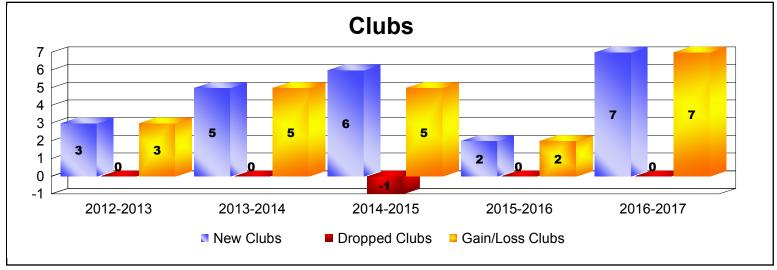
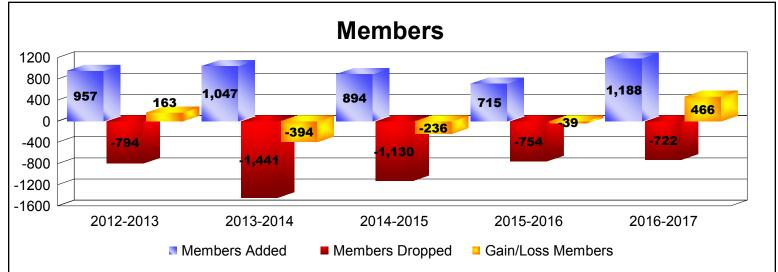
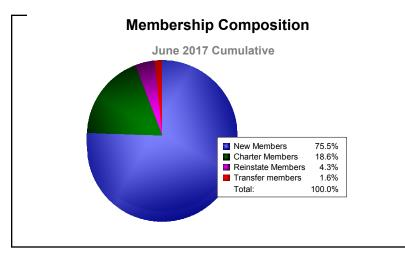
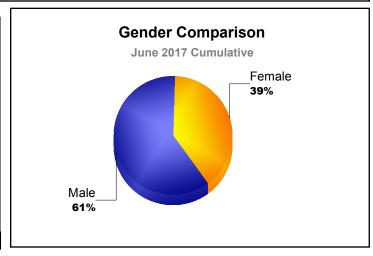
District 3231A3 As of June 2017 Cumulative

Year	New Clubs	Dropped Clubs	Gain/ Loss Clubs	New Members	Charter Members	Reinstate Members	Transfer Members	Total Member Added	Total Members Dropped	Gain/ Loss Members
2012-2013	3	0	3	834	82	34	7	957	-794	163
2013-2014	5	0	5	727	183	105	32	1047	-1441	-394
2014-2015	6	-1	5	555	280	45	14	894	-1130	-236
2015-2016	2	0	2	560	66	71	18	715	-754	-39
2016-2017	7	0	7	897	221	51	19	1188	-722	466
Average	5	0	4	715	166	61	18	960	-968	-8









MBR0065 Page 1 of 1 7/21/2017 12:52:05PM